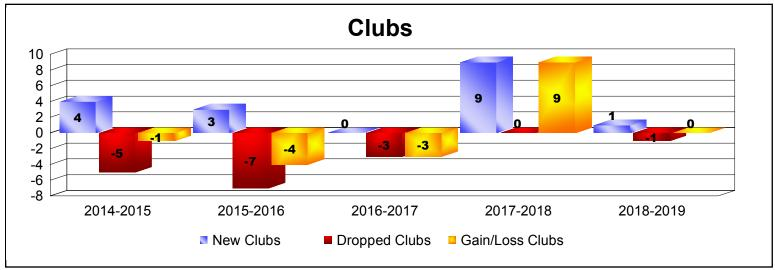
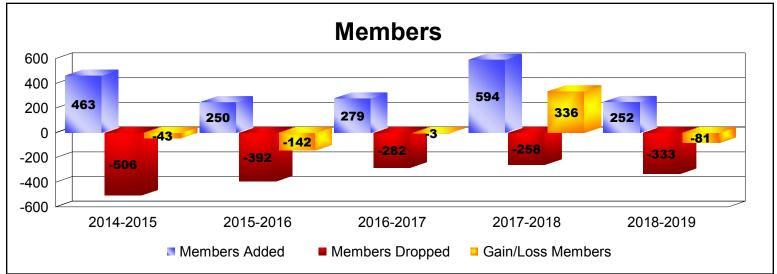
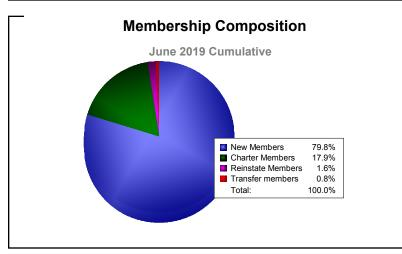
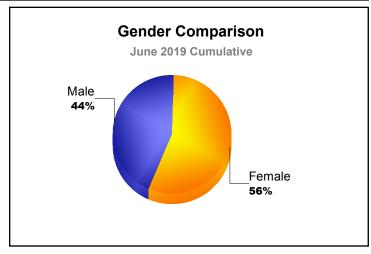
District 301D2 As of June 2019 Cumulative

Year	New Clubs	Dropped Clubs	Gain/ Loss Clubs	New Members	Charter Members	Reinstate Members	Transfer Members	Total Member Added	Total Members Dropped	Gain/ Loss Members
2014-2015	4	-5	-1	338	101	20	4	463	-506	-43
2015-2016	3	-7	-4	168	68	12	2	250	-392	-142
2016-2017	0	-3	-3	233	12	25	9	279	-282	-3
2017-2018	9	0	9	345	229	5	15	594	-258	336
2018-2019	1	-1	0	201	45	4	2	252	-333	-81
Average	3	-3	0	257	91	13	6	368	-354	13









MBR0065 Page 1 of 1 10/3/2019 3:12:05PM